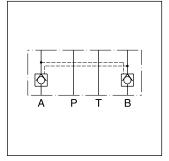
Pilot operated check valves from the Parker Manapak series CPOM are in sandwich design for easy configuration of stack systems. Depending on the function required, one or two pilot operated check valves are arranged in the ports A and/or B. The free flow direction is always from the valve side to the manifold side.

Function

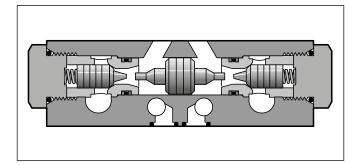
The check valves open when flowing to the consumer side, where the opposing check valve is hydraulicallymechanically pilot operated simultaneously by a control spool, and thus the return flow is enabled from other consumer sides.

Features

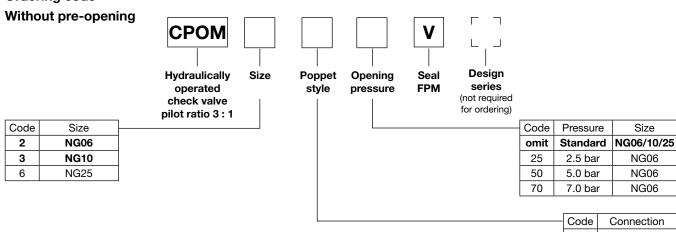
- The valve bodies of the Parker Manapak valve series CPOM are made of steel.
- · The valve poppet is precisely guided into the steel sleeve and ensures a good seal on the seat.
- When the valve poppet is open, the large cross-section allows high flow rates at low differential pressure.
- Different control ratios can be chosen with the NG06 and NG10 valves.
- Pre-opening for CPOM*HT to achieve smooth opening.



СРОМ3

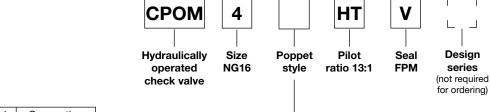


Ordering code



Code	Connection
AA	only A
BB	only B
DD	A and B

With pre-opening



Code	Connection
AA	only A
ВВ	only B
DD	A and B

Bold letters = Short-term availability

CPOM UK.indd 09.08.21

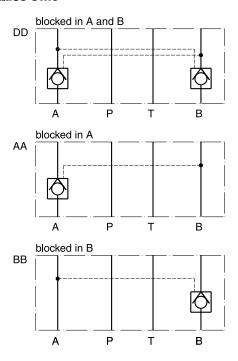


Technical Data / Schematics

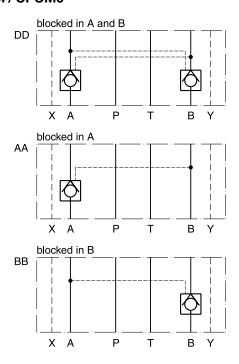
Technical data

General						
Series			CPOM2	СРОМЗ	CPOM4	СРОМ6
Nominal size			NG06	NG10	NG16	NG25
Mounting int	erface		ISO 4401			
Ambient tem	perature	[°C]	-20+60			
MTTF _D value	•	[years]	150			
Weight		[kg]	1.8	4.0	7.65	9.5
Hydraulic						
Max. operating pressure [bar]		350	350	350	210	
Standard opening pressure [bar]		1.0	0.8	2.0	0.4	
Opening ratio		1:3	1:3	1:13	1:3	
Fluid		Hydraulic oil according to DIN 51524				
Fluid temperature [°C]		-20+70				
Viscosity,	permitted	[cSt] / [mm²/s]	20400			
	recommended	[cSt] / [mm ² /s]	3080			
Filtration			ISO 4406; 18/16/13			

SERCEMPLATICE OM3



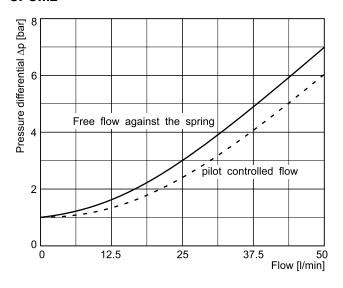
CPOM4/CPOM6



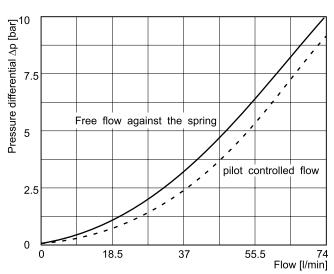


Performance Curves

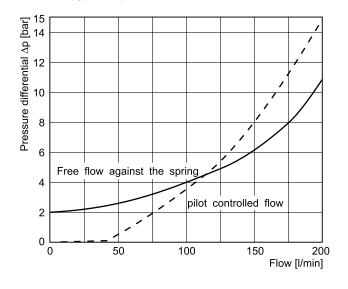
∆p/Q performance curves CPOM2



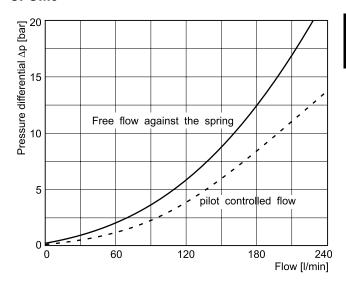
СРОМ3



CPOM4 (type HT)



CPOM6

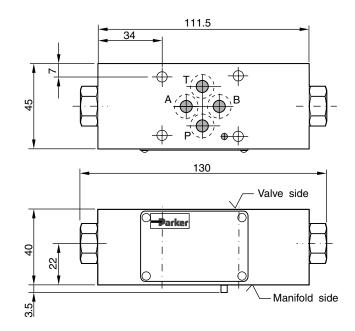


All characteristic curves measured with HLP46 at 50 $^{\circ}\text{C}.$



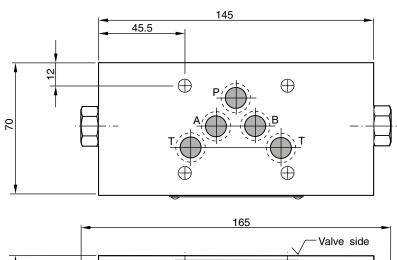


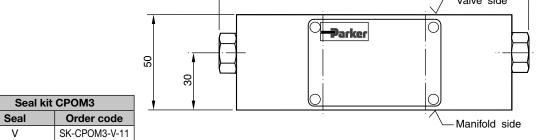
CPOM2



Seal kit CPOM2		
Seal	Order code	
V	SK-CPOM2-V-11	

СРОМ3





Note:

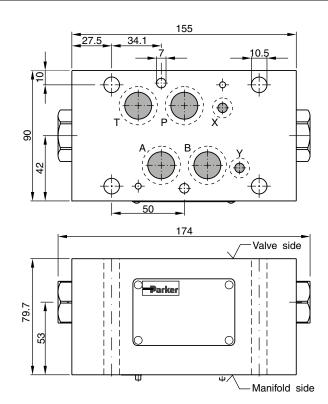
The O-ring plate for sealing the connecting surface of the manifold side is included. The O-ring plate and the positioning pin are always mounted on the manifold side.





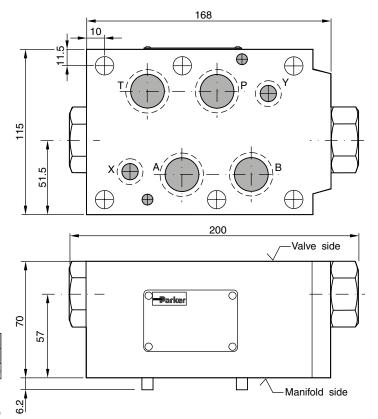


CPOM4



Seal kit CPOM4		
Seal	Order code	
V	SK-CPOM4HTV	

CPOM6



Seal kit CPOM6		
Seal	Order code	
V	SK-CPOM6-V-20	

Note:

The O-ring plate for sealing the connecting surface of the manifold side is included. The O-ring plate and the positioning pin are always mounted on the manifold side.



CPOM UK.indd 09.08.21

